
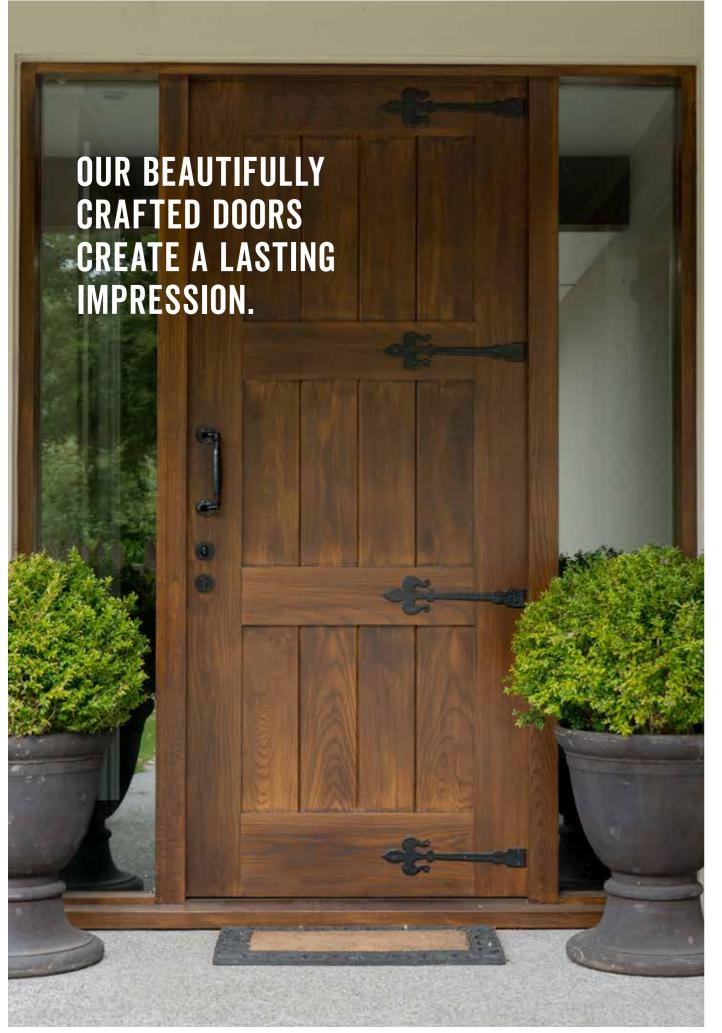


THE HOME COLLECTION BEAUTIFUL DOORS FOR YOUR HOME







AR41D

LF LOUVRE

We know that peoples' homes form the centre of their lives. We're passionate about making these homes a place where families come together to celebrate life's victories and special moments.

It's a passion that goes right back to our beginning, in 1993, when the Founders established a door joinery shop in Wanganui — not just because it was a central location, but because they wanted to have a positive effect on the economic circumstances of our workers and their communities.

AMERICAN WHITE ASH AR44V



Today, we have Australia and New Zealand's largest range of doors, and three generations have worked in the family business, where people always come first.

Every door we create is meticulously designed and crafted, beautiful, bold and built to last — so you can enjoy a sense of certainty, belonging, and confidence in the security of your family. Your doors can last generations, and make a home that's truly yours.

ALUMINIUM

SLEEK.

VERSATILE. DURABLE.



This range of architecturally designed front doors are powder coated for low maintenance and are capable of enduring all weather. Their aluminium structure provides stability and strength, offering the best security.






- → Thermtek thermally enhanced, superior noise barrier. Reduces condensation on door.
 → Very low maintenance.
- → Durable in harsh weather conditions.
- \rightarrow Stable, strong and secure.
- → Powder coated to the colour of your choice.
- \rightarrow Suitable for dark colours.
- \rightarrow 10 Year warranty for all weather.





7P PAIR



43POT

24POT





6F



8P



63P



64P

CFLVP12

CFLVP13

CFLVP14

CFLVP21

CFLVP23

CFLVP41

CFLVP48

TGVVP12

TGVVP13





TGVVP9





TGVVP14

TGVVP8





TGVVP10



TGVVP23



TGVVP11




TGVVP48









15T



14T



16T






22T0T





43TOT



FL

3HV




3VV

22POT



22P







25L

24L

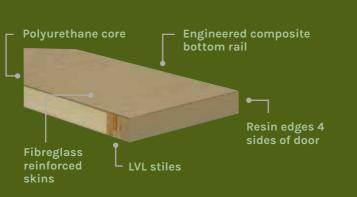
COMPOSITE

STRONG. SECURE. STYLISH.





Welcome to our Duramax collection of composite doors. Duramax doors won't rust, rot, twist or dent. They're designed to withstand the extremes of New Zealand weather conditions.









EHV - SMOOTH EINISH

FHV





FLAR10

FL

FLAR9

FLAR10 - SMOOTH FINISH





CHOOSE A SUPERIOR FINISH

- → Choose either a woodgrain or smooth skin to be painted or stained any colour.
- → LVL styles and rails for superior stability.
- → Solid fibreglass edges - clean and tidy which can be trimmed or rebated.
- → Polyurethane core for high insulation.

Visit our website to see our range of composite doors.



11



FV28





FV29







FLAR21

FLAR23

FLAR24

FLAR12S - SMOOTH FINISH





F40T - WOODGRAIN FINISH



FLP1

FLAR12SS / FLAR12S

FTS



<u>12</u> FV - SMOOTH FINISH

FV3P1







FV2

FVAR11





FVAR21















FVAR23

FVAR24

FLAR12S - SMOOTH FINISH



-



FTS - Interior 35mm thick

SOLID. Character. **STYLE**.

doors by skilled craftsmen. All timber hand selected and colour matched. Kiln-dried and moisture tested Made-to-measure.

- **BEST, WITH**

NATURE

ELEGANCE

QUALITY

AT ITS

AND





E17







AR12V





EXTERIOR: E1

EXTERIOR: E1WR







EXTERIOR: AR14V

EXTERIOR: AR44V EXTERIOR: E17



AR10V

EXTERIOR: AR11V



EXTERIOR: E18






EXTERIOR: AR13V



EXTERIOR: E21



E19 PAIR

E2NS





EXTERIOR: E5





EXTERIOR: E24

EXTERIOR: E7

E24 PAIR





EXTERIOR: E12



EXTERIOR: E2







E4 PAIR






E9/E9S SIDELIGHT

EXTERIOR: E4



EXTERIOR: E8






EXTERIOR: E11


























EXTERIOR: E13

EXTERIOR: E14

EXTERIOR: E80T

EXTERIOR: E8S SIDELIGHT







E3/E9S SIDELIGHT

<u>17</u>



EXTERIOR: FP1 INTERIOR: IP1



EXTERIOR: E9



EXTERIOR: E40T



EXTERIOR: E4S SIDELIGHT



EXTERIOR: FP12 INTERIOR: IP12

EXTERIOR: E9S SIDELIGHT



IF10 PAIR









SHAKER 43

EXTERIOR: F9 INTERIOR: IF9

EXTERIOR: F10 INTERIOR: IF10

EXTERIOR: F12 INTERIOR: IF12





BUNGALOW 3



PIONEER 2

TRADITIONAL 2



EXTERIOR: E1L INTERIOR: I1L

EXTERIOR: E2L INTERIOR: I2L

EXTERIOR: E3L INTERIOR: I3L

EXTERIOR: E4L INTERIOR: I4L



INTERIOR: VICTORIAN 2

INTERIOR: TRADITIONAL 40T



INTERIOR: PIONEER 2

INTERIOR: PIONEER 4





VILLA 2



AR43C DOOR WITH CLASSIC BLACK


BARN DOORS ADD SOME RUSTIC CHARM







EXTERIOR: EAR41 INTERIOR: AR41







EXTERIOR: EAR43A INTERIOR: AR43A

EXTERIOR: EAR43B INTERIOR: AR43B



EXTERIOR: EAR44

INTERIOR: AR44

EXTERIOR: EAR41D INTERIOR: AR41D

EXTERIOR: EAR61

INTERIOR: AR61



EXTERIOR: EAR63

INTERIOR: AR63

AR43B

EXTERIOR: EAR41E **INTERIOR: AR41E**

GETTING **ON THE** RIGHT TRACK

- → Barn door track systems for up to 80kg.
- → Track should be at least twice the width of the door.
- → Standard kit suits up to 40mm thick door with up to 10mm architrave. Large or extra large spacers available on request.
- → Soft close system available.



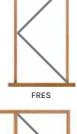


EXTERIOR TIMBER FRAMES

- → Ask for our standard frame order sheet.
- → All frames come with weather seals.
- → 100 x 75 Hinges SS included.









FRESLS





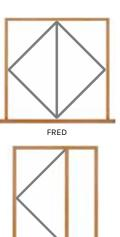
AR43B DOOR WITH INDUSTRIAL TRACK



21



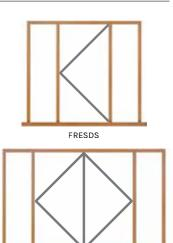
INDUSTRIAL TRACK HABARNINBK



FRESRS




MEDIEVAL TRACK HABARNMEBK











I P I OUVRE

22



MODE



ECO DECORATIVE

MODE

CHOOSING THE RIGHT TYPE OF TIMBER

STRENGTH, STYLE AND SUSTAINABILITY

Understanding the many different types of wood and their uses can be very helpful for choosing the best wood for your next project. Parkwood's solid timber doors are made from a range of timbers that are reliable for joinery and sustainably sourced. Suited to weather conditions in Australia and New Zealand, options are priced within everyone's budget –offering colours and grains to suit almost any door design.

WESTERN **RED CEDAR** Drawn from beautiful Canadian forests, this product is in hot demand worldwide for its rich, red colour, superior stability and variety of grains and shades. Although still a favourite of timber joinery, it is now a premium timber and this is reflected in the price.



This light-coloured hardwood that is close to American White Oak, has creamy white to light-brown heartwood with white-coloured sapwood, with uniform texture. Beautiful grain and versatility bring the much-sought-after natural charm of timber to many high-end residential and commercial projects.



Stability. Resistance. Durability. A timber that will never move. With chocolate-brown depths and even grain, all finished nicely with engineered lamination lines, this exciting new brand is a breakthrough for the timber world. It is thermally modified in specialist computer-monitored kilns, so the individual pores of the timber no longer absorb moisture, meaning it will not change like other natural products. This patent-protected product has a laminated structure for even greater strength and is FSC certified.



Parkwood uses pine that is precision sawn and kiln dried, and then dressed on all four sides. The result is a dimensionally stable, clear wood product. The trees from which Clears are made are carefully selected, managed and processed to achieve a product that is reliable and strong, with high visual and aesthetic appeal. (For oversize doors, Vulcan is recommended for stability).



A hardwood that is reliable for joinery, it ranges in darker colours from yellowbrown to gold and red-brown. It has remarkable physical beauty and an amazing range of uses and durability, matched only by timbers which are more expensive or do not possess the same physical attraction or working qualities.

HARDWARE

CREATING THE FINISHING TOUCH







I SCHLAGE ENCODE

E-LOK 705 DIGITAL



B SCHLAGE EASE S2

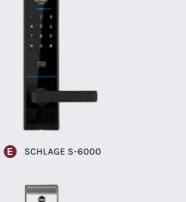
S 🕒 E-LOK 715



SCHLAGE EASE S1























REGAL - SQUARE PULL AND HANDLE



COLONEL - ROUND PULL AND HANDLE


S I B ROUND TAPERED HANDLE S I B HEAVY CURVED HANDLE ON PLATE


ORBA

JAVEA

O ZALLA

APEX ROUND







NEW ZEALAND | 0800 10 10 28 sales@parkwooddoors.co.nz parkwooddoors.co.nz

AUSTRALIA | 1800 681 586 sales@parkwooddoors.com.au parkwooddoors.com.au 9773NOV22